



S POWER GENERATION

DIESEL GENERATING SET 400/230V- 3phase -50HZ

	MODEL		AJD45
Power Pf. 0.8	Standby	kVA	45
		kW	36
	Prime	kVA	40
		kW	32

Standby: Continuous running at variable load for duration of an emergency. No overload is permitted on these ratings. In accordance with ISO 3046. Prime: Continuous running at variable load for unlimited periods with 10% overload available for 1 hour in any 12 hour period. In accordance with ISO 8528, ISO 3046.

✓ High quality, reliable and complete power unit

- ✓ Compact design
- ✓ Easy start and maintenance possibility
- ✓ Every generating set is subject to a comprehensive test program which includes full load testing, checking and provision of all control and safety shut down functions testing
- ✓ Fully engineered with a wide range of options and accessories: Canopy, sound proof canopy and off-road trailer



Manufacturer reserves the right to make changes in model, technical specifications, color, equipment and accessories without prior notice.



ENGINE

JOHN DEERE

JOHN DEERE					
Model		3029TF129			
Engine Power Output	kWm	42			
at rated rpm	HP	56			
Aspiration and Cooling		Turbocharged			
Total Displacement	Litre	2.9			
No. of Cylinders and Build		3,In-line			
Engine Speed	rpm	1500			
Bore and Stroke	mmxmm	106 x 110			
Compression Ratio		17.2:1			
Governor		Mechanical			
Fuel Consumption at 100% load	L/hr	9.8			
Fuel Consumption at 75% load	L/hr	7.53			
Fuel Consumption at 50% load	L/hr	5.29			
Fuel Tank Capacity	Litre	Open:100/Canopy:100			
Oil Capacity	Litre	8.5			
Coolant Capacity	Litre	5.7			
Radiator Cooling Air	m³/min	92			
Air Intake – Engine	m³/min	3.2			
Exhaust Gas Flow	m³/min	7.6			

✓ Heavy duty John Deere diesel engine

- ✓ Four stroke, water cooled, Turbocharged
- ✓ Direct injection fuel system
- ✓ Mechanical Governor system
- ✓ 12 V D.C. starter and charge alternator
- ✓ Replaceable fuel filter, oil filter and dry element air filter

✓ Cooling radiator and fan

 \checkmark Starter battery (with lead acid) including Rack and Cables

- \checkmark Flexible fuel connection hoses and manual oil sump drain valve
- ✓ Industrial capacity exhaust silencer and steel bellows
- ✓ Operation manuals and circuit diagram documents

ALTERNATOR

Design	Brushless single bearing, revolving field
Stator	2/3 pitch
Rotor	Single bearing, flexible disc
Insulation System	Class H
Standard Temperature Rise	125 - 163°C Continuous
Exciter Type	Self Excited
Phase Rotation	A (U), B (V), C (W)
Alternator Cooling	Direct drive centrifugal blower fan
AC Waveform Total Harmonic Distortion	No load < 1.5%. Non distorting balanced linear load < 5%
Telephone Influence Factor (TIF)	<50 per NEMA MG1-22.43
Telephone Harmonic Factor (THF)	<2%

✓ Brushless, single bearing system, flexible disc, 4 poles

✓ Insulation class H

✓ Standard degree of protection IP23
 ✓ Self-exciting and self-regulating

✓ All wound components are impregnated with materials and processes designed specifically

Solid state Automatic Voltage Regulator
 Stator winding with 2/3 pitch for improved harmonics

Control supervision and protection panel is mounted on the genset base frame. The control panel is equipped as follows:

1. Auto Mains Failure Control Panel

- Panel equipments:
- ✓ Control with AMF module
- ✓ Static battery charger
- ✓ Emergency stop push button

a) Generating set control module DSE 6020 features:

- ✓ The module is used to monitor main supply and starts and stops of a standby generating set
- Micro-processor based design
- Micro-processor based design
 Automatic control of main and man
- Automatic control of main and generator contactors
 Monitors engine performance and AC power output LED
- alarm indication
- $\checkmark\,$ Front panel configuration of timers and alarm trip points
- ✓ CAN and magnetic pick-up versions(specify on ordering)
- ✓ 4 digital inputs/3 analogue inputs
- ✓ 6 outputs(4 configurable on Magnetic Pick-up, 6 configurable on CANbus version)
- Easy push button control STOP/RESET - MANUAL - AUTO - TEST – START

b) Metering via LED display:

- ✓ Generator Volts (L-L / L-N)
- ✓ Engine oil pressure (PSI-Bar)
- ✓ Generator Ampere (L1,L2,L3)
- ✓ Engine temperature (° C&° F)
- ✓ Generator Frequency (Hz)
- ✓ Plant battery volts
- ✓ Engine hours run
- ✓ Mains Volts (Ph-Ph/Ph-N)

Generator kVA Generator kW Generator Cos (σ)



DSE 6020

c) Alarms:

- Over and Under Speed
- ✓ Low and High Battery Volt.
- ✓ Start and Stop Failure
- ✓ Charge fail
- ✓ Over Current
- ✓ Under / Over Generator Voltage
- ✓ Low Oil Pressure
- ✓ Emergency stop
- ✓ High engine temperature

d) LED indications

- ✓ Mains available
- ✓ Generator available
- ✓ Mains on load
- ✓ Generator on load

2. Power Outlet Terminal Board Mounted on the Gen-set Base Frame

OPTIONAL EQUIPMENTS

Diesel Engine

✓Oil heater

Alternator

- ✓ 3/4 Pole Output Circuit Breaker
- ✓ Anti-condensation Heater

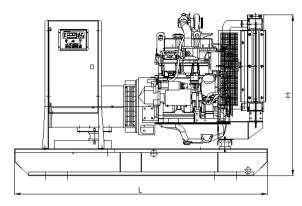
Panel

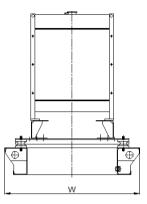
- ✓ Charge ammeter
- ✓ Transfer Switch 3Pole
- ✓ Transfer Switch 4 Pole
- ✓ Earth Fault ,single set

Accessories

- ✓ Bulk fuel tank
- ✓ Automatic filling system
- ✓ Fuel-water separator filter
- ✓ Low fuel level alarm
- ✓ Residential silencer
- ✓ Enclosure or sound proof canopy
- ✓ Trailer
- ✓ Manual oil drain pump
- ✓ Tool kit for maintenance

CHASSIS





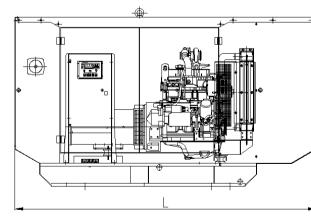
 \checkmark The complete gen-set is mounted as whole on a heavy-duty fabricated, steel base frame

- $\checkmark\,$ Anti-vibration pads are fixed between the engine/ alternator feet and the base frame
- ✓ Base frame design incorporates an integral fuel tank (Up to 750 kVA)
- ✓ The generating set can be lifted or carefully pushed / pulled by the base frame
- $\checkmark\,$ Dial type fuel gauge and drain plug on the fuel tank

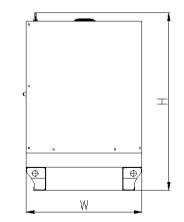
DIMENSIONS

OPEN TYPE						
DIMENSIONS (LxWxH)	mm	1780x950x1132				
DRY WEIGHT	kg	600				
SOUND ATTENUATED TYPE						
SOUN	D ATTENU	ATED TYPE				
SOUN DIMENSIONS (LxWxH)	D ATTENU	ATED TYPE 2470x1004x1461				

CANOPY



- ✓ All canopy parts are designed with modular principles
- ✓ Without welding assembly
- ✓ Doors on each side
- ✓ All metal canopy parts are painted by electrostatic polyester powder paint



- \checkmark Exhaust silencer is protected against environment influences
- ✓ Thermally insulated engine exhaust system
- $\checkmark\,$ Emergency stop push button is installed outside of the canopy
- ✓ Easy lifting and moving
- ✓ Easy maintenance and operation

 Aksa Power Generation

 Evren Mah.Gulbahar Caddesi 1.Sokak Gunesli-Istanbul-TURKEY

 Tel:+90 212 478 66 66
 Fax:+90 212 657 55 16
 E-mail: aksa@aksapowergen.com

 www.aksapowergen.com

 Aksa Power Generation is a member of
 Mxxxxc1H0LMK
 www.aksa.com.tr